SPECIFICATIONS

Best Operating Frequency: 125 kHz, ±4%

Minimum Transmit Sensitivity at Best Transmit Frequency:

102 dB, 1µPa/V at 1 m

Minimum Receive Sensitivity at Best Receive Frequency:

Minimum Parallel Resistance: 500 Ω , ±30%

Minimum and Maximum Sensing Range*: 15 cm to 5 m

Typical Sensing Range: 20 cm to 3 m Free (1 kHz) Capacitance: 1,000 pF, ±200 pF Beamwidth (@ -3 dB Full Angle): 10°, ±2°

Maximum Driving Voltage (2% Duty Cycle Tone Burst): 800 V

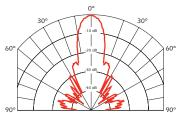
Operating Temperature: -40°C to 90°C

Weight: 30 q

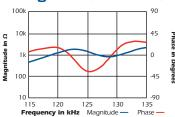
Housing Material: PVDF Acoustic Window: PVDF

*Pulse-Echo Mode. Minimum and maximum ranges are best case scenarios. Actual range may vary, depending on drive circuitry and signal processing.

Directivity Pattern



Impedance Magnitude & Phase



Transmit & Receive Voltage Response

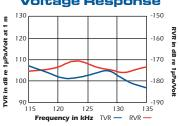
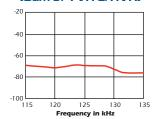


Figure of Merit (Sum of TVR & RVR)



AIRDUCER® Ultrasonic Transducer

Applications

- Level measurement
- Automation control
- Food Processing
- Proximity
- Obstacle avoidance
- Robotics

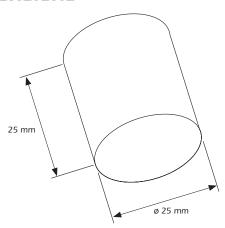
Features

- Rugged one-piece PVDF housing
- Resistant to chemically aggressive environments
- Cylindrical design allows for installation in various applications
- Improved deadband

Options

Temperature sensor

Dimensions



©Airmar Technology Corporation

ATK120 rF 04/13/09

As Airmar constantly improves its products, all specifications are subject to change without notice. All specifications typical at 22°C. AIRDUCER® is a registered trademark of Airmar Technology Corporation. Other company or product names mentioned in this document may be trademarks or registered trademarks of their respective companies, which are not

FAX: 0755 83376182 E-MAIL: szss200163.com www.airmar.com





