#### **SPECIFICATIONS**

Best Operating Frequency: 50 kHz, ±4%

Minimum Transmit Sensitivity at Best Transmit Frequency: 105 dB, 1µPa/V at 1 m

Minimum Receive Sensitivity at Best Receive Frequency:

Minimum Parallel Resistance: 350  $\Omega$ , ±30%

Minimum and Maximum Sensing Range\*: 30 cm to 15 m

Typical Sensing Range: 35 cm to 10 m Free (1 kHz) Capacitance: 5,000 pF, ±100 pF Beamwidth (@ -3 dB Full Angle): 10°, ±2°

Maximum Driving Voltage (2% Duty Cycle Tone Burst): 1,000 V<sub>DD</sub>

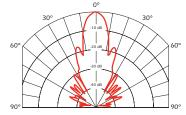
Operating Temperature: -40°C to 90°C

**Weight:** 190 g

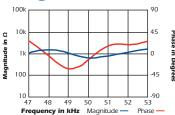
Housing Material: PVDF Acoustic Window: PVDF

\*Pulse-Echo Mode. Minimum and maximum ranges are best case scenarios. Actual range may vary, depending on drive circuitry and signal processing.

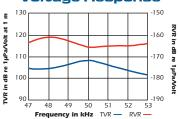
# **Directivity Pattern**



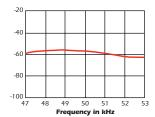
# **Impedance** Magnitude & Phase



## Transmit & Receive Voltage Response



### Figure of Merit (Sum of TVR & RVR)



AIRDUCER® Ultrasonic Transducer

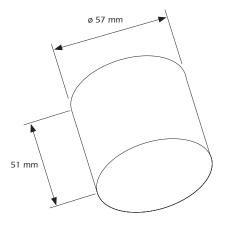
# **Applications**

- Level measurement in caustic environments
- Proximity
- Obstacle avoidance
- Robotics

# **Features**

- Rugged one-piece PVDF housing
- Ideal for chemically aggressive environments
- Cylindrical design allows for installation in various applications

### **Dimensions**







©Airmar Technology Corporation

ATK50\_rF 04/13/09

As Airmar constantly improves its products, all specifications are subject to change without notice. All specifications typical at 22°C. AIRDUCER® is a registered trademark of Airmar Technology Corporation. Other company or product names mentioned in this document may be trademarks or registered trademarks of their respective companies, which are not FAXff0755%83876182 E-MAIL: SZSS200163.com