# ACULED<sup>®</sup> DMX Power Supply 350 mA E001671 PSU-ACL01-350 DMX 220V



## Product Overview

In stage and theater technology, the serial and digital type of transmission according to DMX-512 has been established as the most important transmission standard.

Excelitas therefore offers the ACULED® DMX Power Supply product line. The version PSU-ACL01 350 DMX 220 V provides 350 mA of output current and is ready for connection of 4-channel LED assemblies. It therefore ideally fits multicolor ACULED applications. The power supply is equipped with integrated DMX interface and hence is used in professional light control of LEDs, especially ACULED family products. The main application of the device is color mixing of RGYB- or RBGW-LEDs, but any kind of ACULED-DYO combination can also be operated easily.

#### Features and Benefits

• Electronic power supply for POWER LEDs with 350 mA output current

A T

A S

Т

m m T

• 4-channel device with DMX interface

#### Applications

- Mixture of up to four different LED channels
- Stage engineering and building services engineering

#### Technical support

• For technical support, please contact us at: elcos.sales@excelitas.com.



# DATASHEET

# Table of Contents

Revision History	2
Product Description	3
Dimensions	3
Schematic Diagram	4
Terminal Connection Diagram of LEDs	4

## **Revision History**

This table provides a summary of the document revisions.

Date	Revision	Description	
February 2008	Initial release of document to customers		

## **Product Description**

The ACULED DMX Power Supply PSU-ACL01 350 DMX 220V provides 350 mA of output current and is ready for connection of 4-channel LED assemblies. The device is designed to be used for Power LEDs like the ACULED.

The automatic color change in color mixing applications is controlled via an integrated device with corresponding options. The device has four channels that can be activated separately by the DMX 512 protocol. The start address can be adjusted by coding switches that are easily accessible. With a maximum total output power of 30 W per channel, a constant current 350 mA is available per channel. Thus up to twelve ACULEDs can be operated with four different channels.

If a DMX signal is not available, the control of the LEDs can also be carried out by four external potentiometers or by means of the integrated device. Several color cycles with different speed are feasible. A master / slave function allows synchronous operation of several devices. The integrated LED display signals the presence of DMX reception. This is a considerable facilitation for installation.

The LED outputs are short-circuit-proof. By means of additional temperature measuring input, the temperature of the PCB of the LED can be controlled.

The 4-channel-device is a perfect solution for ACULED VHL<sup>TM</sup> / DYO<sup>TM</sup> applications in lighting technology where LEDs have to be operated from 0-100% output power.

## Dimensions

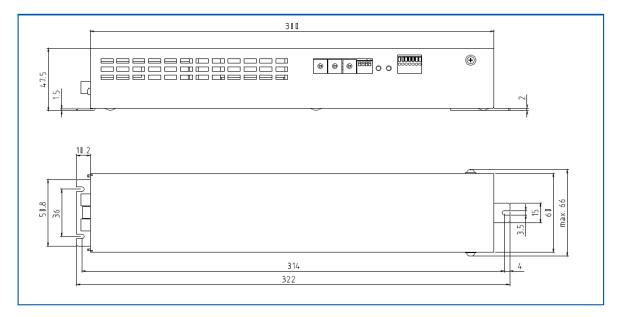
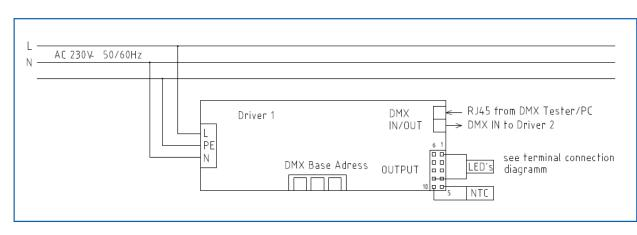


Figure 1 Dimensions of the DMX power supply

3

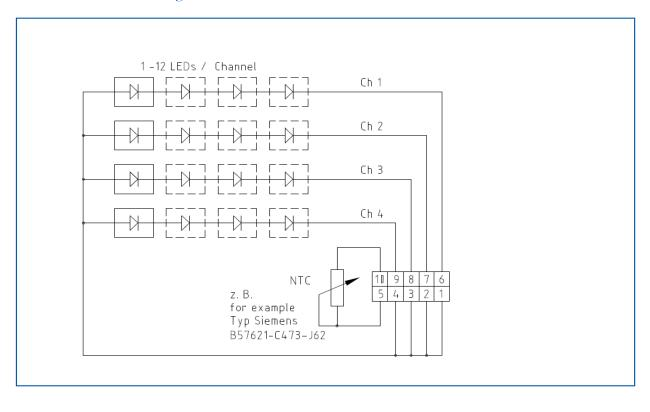
4

## Schematic Diagram



#### Figure 2 Schematic diagram of the DMX power supply

# Terminal Connection Diagram of LEDs



#### Figure 3 Terminal connection diagram of LEDs

# **Technical Data**

Parameter	Symbol
Nominal voltage	230 V AC, ± 10% 50 / 60 Hz
Power factor Pf (with 12 connected LEDs / channel)	> 0.9
Inrush current	< 5 A at 0.5 ms
Power range per channel	max. 15 W
Output current	$350~\mathrm{mA}\pm10\%$
Protection class	I
Operating temperature range *	-10 °C to +40 °C
Storage temperature	-20 °C to +85 °C
Housing temperature Tc	max. +85 °C
Dimming range (PWM)	0100%
Control interface	DMX 512 or conventionally via potentiometer
Connections	
Mains input	3-pole wire clamp (Wieland GST 18)
LED output	10-pole wire clamp (Molex Micro-Fit 3.0)
DMX input / output	type of plug: RJ 45
Dimmer inputs potentiometer	pressure clamp
Switch for addressing of control inputs	Coding switch / pre-adjustment via DIP switch
Standards compliancy	EN 55015 / EN 61547 / EN 61347-2-2 / EN 6100-3-2
Housing material	Top part BL 1,0 ALMg3 Bottom part BL 1,5 ALMg3
Dimensions (LxWxH) / mm:	310 x 60 x 45

\* Depending on the installation location, sufficient cooling should be provided. The Tc point must not be exceeded!

North American Sales Office North American Sales Office Excelitas Technologies 35 Congress Street Salem, MA 01970, USA Telephone: +1 978-745-3200 Toll free: (North America) +1 800-950-3441 Fax: +1 978-745-0894 generalinquiries@excelitas.com www.excelitas.com

European Headquarters Excelitas Technologies Wenzel-Jaksch-Str. 31 65199 Wiesbaden, Germany Telephone: (+49) 611-492-269 Fax: (+49) 611-492-170

Asia Headquarters Excelitas Technologies 47 Ayer Rajah Crescent #06-12 Singapore 139947 Telephone: (+65) 6775-2022 Fax: (+65) 6775-1008



For a complete listing of our global offices, visit www.excelitas.com ©2011 Excelitas Technologies Corp. All rights reserved. The Excelitas logo and design are registered trademarks of Excelitas Technologies Corp. ACULED®, VHL<sup>TM</sup>, and DYO<sup>TM</sup> are trademarks of Excelitas Technologies Corp. or its subsidiaries, in the United States and other countries. All other trademarks not owned by Excelitas Technologies Corp. or its subsidiaries that are depicted herein are the property of their respective owners. Excelitas reserves the right to change this document at any time without notice and disclaims liability for editorial, pictorial or typographical errors. 600245\_01 DTS0208