

# TGS 2620 - for the detection of Solvent Vapors

### **Features:**

- \* Low power consumption
- \* High sensitivity to alcohol and organic solvent vapors
- \* Long life and low cost
- \* Uses simple electrical circuit

# **Applications:**

- \* Alcohol testers
- \* Organic vapor detectors/alarms
- \* Solvent detectors for factories, dry cleaners, and semiconductor industries

The sensing element is comprised of a metal oxide semiconductor layer formed on an alumina substrate of a sensing chip together with an integrated heater. In the presence of a detectable gas, the sensor's conductivity increases depending on the gas concentration in the air. A simple electrical circuit can convert the change in conductivity to an output signal which corresponds to the gas concentration.

The **TGS 2620** has high sensitivity to the vapors of organic solvents as well as other volatile vapors. It also has sensitivity to a variety of combustible gases such as carbon monoxide, making it a good general purpose sensor.

Due to miniaturization of the sensing chip, TGS 2620 requires a heater current of only 42mA and the device is housed in a standard TO-5 package.



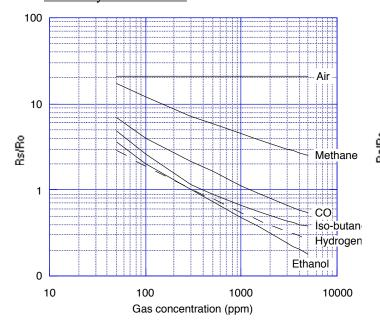
The figure below represents typical sensitivity characteristics, all data having been gathered at standard test conditions (see reverse side of this sheet). The Y-axis is indicated as sensor resistance ratio (Rs/Ro) which is defined as follows:

Rs = Sensor resistance in displayed gases at various concentrations
Ro = Sensor resistance in 300ppm of ethanol

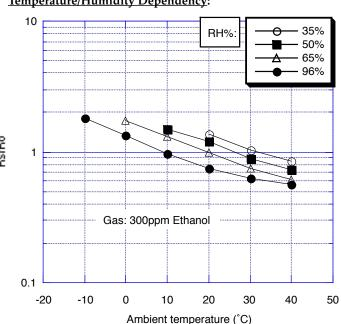
The figure below represents typical temperature and humidity dependency characteristics. Again, the Y-axis is indicated as sensor resistance ratio (Rs/Ro), defined as follows:

Rs = Sensor resistance in 300ppm of ethanol at various temperatures/humidities
Ro = Sensor resistance in 300ppm of ethanol at 20°C and 65% R.H.

#### **Sensitivity Characteristics:**



#### **Temperature/Humidity Dependency:**

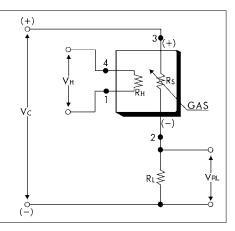


IMPORTANT NOTE: OPERATING CONDITIONS IN WHICH FIGARO SENSORS ARE USED WILL VARY WITH EACH CUSTOMER'S SPECIFIC APPLICATIONS. FIGARO STRONGLY RECOMMENDS CONSULTING OUR TECHNICAL STAFF BEFORE DEPLOYING FIGARO SENSORS IN YOUR APPLICATION AND, IN PARTICULAR, WHEN CUSTOMER'S TARGET GASES ARE NOT LISTED HEREIN. FIGARO CANNOT ASSUME ANY RESPONSIBILITY FOR ANY USE OF ITS SENSORS IN A PRODUCT OR APPLICATION FOR WHICH SENSOR HAS NOT BEEN SPECIFIC APPLICATIONS. FIGARO CANNOT ASSUME ANY RESPONSIBILITY FOR ANY USE OF ITS SENSORS IN A PRODUCT OR APPLICATION FOR WHICH SENSOR HAS NOT BEEN SPECIFIC APPLICATIONS. FIGARO CANNOT ASSUME ANY RESPONSIBILITY FOR ANY USE OF ITS SENSORS IN A PRODUCT OR APPLICATIONS. FIGARO CANNOT ASSUME ANY RESPONSIBILITY FOR ANY USE OF ITS SENSORS IN A PRODUCT OR APPLICATIONS. FIGARO CANNOT ASSUME ANY RESPONSIBILITY FOR ANY USE OF ITS SENSORS IN A PRODUCT OR APPLICATIONS. FIGARO CANNOT ASSUME ANY RESPONSIBILITY FOR ANY USE OF ITS SENSORS IN A PRODUCT OR APPLICATIONS.

## **Basic Measuring Circuit:**

The sensor requires two voltage inputs: heater voltage (VH) and circuit voltage (Vc). The heater voltage (VH) is applied to the integrated heater in order to maintain the sensing element at a specific temperature which is optimal for sensing. Circuit voltage (Vc) is applied to allow measurement of voltage (VRL) across a load resistor (RL) which is connected in series with the sensor.

A common power supply circuit can be used for both Vc and VH to fulfill the sensor's electrical requirements. The value of the load resistor (RL) should be chosen to optimize the alarm threshold value, keeping power consumption (Ps) of the semiconductor below a limit of 15mW. Power consumption (Ps) will be highest when the value of Rs is equal to RLon exposure to gas.



# **Specifications:**

Model number			TGS 2620-C00	
Sensing element type			D1	
Standard package			TO-5 metal can	
Target gases			Alcohol, Solvent vapors	
Typical detection range			50 ~ 5,000 ppm	
Standard circuit conditions	Heater Voltage	Vн	5.0±0.2V DC/AC	
	Circuit voltage	<b>V</b> c	5.0±0.2V DC/AC	Ps ≤ 15mW
	Load resistance	RL	Variable	0.45kΩ min.
Electrical characteristics under standard test conditions	Heater resistance	Rн	83Ω at room temp. (typical)	
	Heater current	Ін	42 ± 4mA	
	Heater power consumption	Рн	approx. 210mW	
	Sensor resistance	Rs	1 ~ 5 k $\Omega$ in 300ppm ethanol	
	Sensitivity (change ratio of Rs)		0.3 ~ 0.5	Rs (300ppm) Rs (50ppm)
Standard test conditions	Test gas conditions		Ethanol vapor in air at 20±2°C, 65±5%RH	
	Circuit conditions		Vc = 5.0±0.01V DC VH = 5.0±0.05V DC	
	Conditioning period before test		7 days	

The value of power dissipation (Ps) can be calculated by utilizing the following formula:

a measured value of VRL by using the following formula:

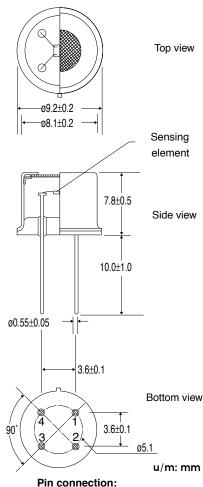
$$Ps = \frac{(Vc - V_{RL})^2}{Rs}$$

$$Rs = \frac{V_{C} - V_{RL}}{V_{RL}} \times R_{L}$$

Sensor resistance (Rs) is calculated with

For information on warranty, please refer to Standard Terms and Conditions of Sale of Figaro USA Inc.

#### **Structure and Dimensions:**



- 1: Heater
- 2: Sensor electrode (-)
- 3: Sensor electrode (+)
- 4: Heater

#### FIGARO USA, INC.

121 S. Wilke Rd. Suite 300 Arlington Heights, Illinois 60005 Phone: (847)-832-1701

(847)-832-1705

email: figarousa@figarosensor.com