TGS 830 - for the detection of Chlorofluorocarbons (CFC's)

Features:


- * High sensitivity to R-113, R-22, R-11, and R-12
- * Low sensitivity to hydrogen and alcohol vapors
- * Uses simple electrical circuit
- * Ceramic base resistant to severe environment

Applications:

* Refrigerant leak detectors

The sensing element of Figaro gas sensors is a tin dioxide (SnO_2) semiconductor which has low conductivity in clean air. In the presence of a detectable gas, the sensor's conductivity increases depending on the gas concentration in the air. A simple electrical circuit can convert the change in conductivity to an output signal which corresponds to the gas concentration.

The **TGS 830** has high sensitivity to R-22 as well as to R-11, R-12, and R-113. Due to its low sensitivity to hydrogen and alcohol vapors, the sensor can achieve good selectivity. Combined with its long life, this makes TGS 830 an excellent, low-cost sensor for CFC detection.

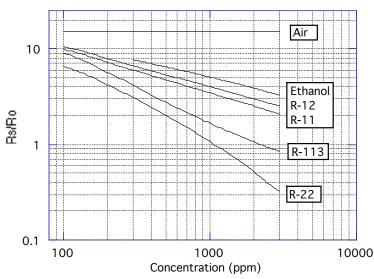


The figure below represents typical sensitivity characteristics, all data having been gathered at standard test conditions (see reverse side of this sheet). The Y-axis is indicated as sensor resistance ratio (Rs/Ro) which is defined as follows:

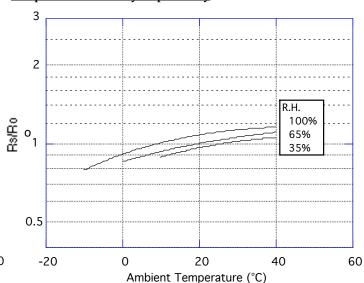
Rs = Sensor resistance of displayed gases at various concentrations Ro = Sensor resistance at 1000ppm of R-22 The figure below represents typical temperature and humidity dependency characteristics. Again, the Y-axis is indicated as sensor resistance ratio (Rs/Ro), defined as follows:

Rs = Sensor resistance at 1000ppm of R-22 at various temperatures/humidities Ro = Sensor resistance at 1000ppm of R-22 at 20°C and 65% R.H.

Sensitivity Characteristics:

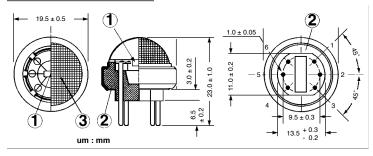


Temperature/Humidity Dependency:



IMPORTANT NOTE: OPERATING CONDITIONS IN WHICH FIGARO SENSORS ARE USED WILL VARY WITH EACH CUSTOMER'S SPECIFIC APPLICATIONS. FIGARO STRONGLY RECOMMENDS CONSULTING OUR TECHNICAL STAFF BEFORE DEPLOYING FIGARO SENSORS IN YOUR APPLICATION AND, IN PARTICULAR, WHEN CUSTOMER'S TARGET GASES ARE NOT LISTED HEREIN, FIGARO CANNOT ASSUME ANY RESPONSIBILITY FOR ANY USE OF ITS SENSORS IN A PRODUCT OR APPLICATION FOR WHICH SENSOR HAS NOT BEEN STAFF BEYFIGAROW. SENSOF - I C. COM/ TEL: 0755-83376489 FAX: 0755-83376182 E-MAIL: szss20@163.com

Structure and Dimensions:



(1) Sensing Element:

SnO2 is sintered to form a thick film on the surface of an alumina ceramic tube which contains an internal heater.

(2) Sensor Base:

Alumina ceramic

(3) Flame Arrestor:

100 mesh SUS 316 double gauze

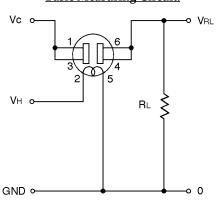
Pin Connection and Basic Measuring Circuit:

The numbers shown around the sensor symbol in the circuit diagram at the right correspond with the pin numbers shown in the sensor's structure drawing (above). When the sensor is connected as shown in the basic circuit, output across the Load Resistor (VRL) increases as the sensor's resistance (Rs) decreases, depending on gas concentration.

Standard Circuit Conditions:

Item	Symbol	Rated Values	Remarks
Heater Voltage	Vн	5.0±0.2V	AC or DC
Circuit Voltage	Vc	Max. 24V	DC only Ps≤15mW
Load Resistance	RL	Variable	0.45kΩ min.

Basic Measuring Circuit:



Electrical Characteristics:

Item	Symbol	Condition	Specification	
Sensor Resistance	Rs	R-22 at 1000ppm/air	1kΩ ~ 5kΩ	
Change Ratio of Sensor Resistance	Rs/Ro	Rs(R-22 at 3000ppm/air) Rs(R-22 at 1000ppm/air)	0.30 ± 0.10	
Heater Resistance	Rн	Room temperature	30.0 ± 3.0Ω	
Heater Power Consumption	Рн	VH=5.0V	835mW (typical)	

Standard Test Conditions:

TGS 830 complies with the above electrical characteristics when the sensor is tested in standard conditions as specified

20°±2°C, 65±5%R.H. Test Gas Conditions: Circuit Conditions: $V_C = 10.0 \pm 0.1 V (AC \text{ or DC}),$ $V_H = 5.0 \pm 0.05 V (AC \text{ or DC}),$

 $R_L = 10.0k\Omega \pm 1\%$

Preheating period before testing: More than 7 days

Sensor Resistance (Rs) is calculated by the following formula:

$$Rs = \left(\frac{V_C}{V_{RL}} - 1\right) x R_L$$

Power dissipation across sensor electrodes (Ps) is calculated by the following formula:

$$Ps = \frac{Vc^2 \times Rs}{(Rs + RL)^2}$$

FIGARO USA, INC. 121 S. Wilke Rd. Suite 300 Arlington Heights, IL 60005 (847)-832-1701 Phone:

(847)-832-1705 Fax: email: figarousa@figarosensor.com

For information on warranty, please refer to Standard Terms and COM/ TEL: 0755-833/0469 of Sale of Figure USA Inc. L: szss20@163.com