# **Model 1210F Accelerometer**

# MEMS DC Response Durable Cable, Integral Relief Temperature Compensation Reliable Performance


The Model 1210F accelerometer is a small, compact uniaxial MEMS accelerometer designed for vehicle impact and road testing. Its mechanical overload stops provide high shock protection in rugged applications. Featuring ranges from 2g to 200g and frequency response to 2000 Hz, this sensor is easily mounted in hard to get places on vehicles under test.

#### **FEATURES**

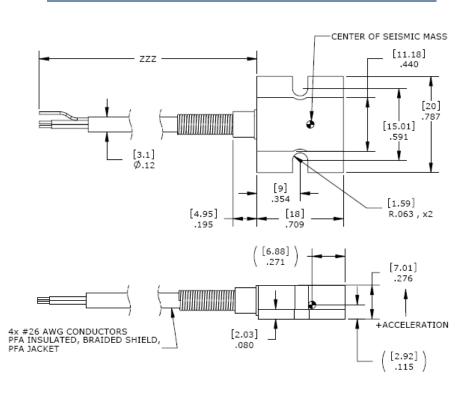
- ±2g to ±200g Dynamic Range
- Environmentally Sealed
- -40°C to +125°C Operating Range
- Rugged Strain Relief
- Mechanical Overload Stops
- Gas Damping
- mV Output
- Bolt Mounted

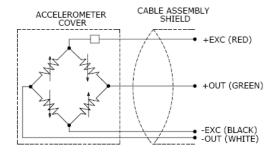
#### **APPLICATIONS**

- Crash Testing
- Impact testing
- Off-Road Testing
- Vehicle Testing



### dimensions





### SUNSTAR传感与控制 http://www.sensor-ic.com/ TEL:0755-83376549 FAX:0755-83376182 E-M **Model 1210F Accelerometer**

# performance specifications

All values are typical at +24°C, 100Hz and 10Vdc excitation unless otherwise stated. Measurement Specialties reserves the right to update and change these specifications without notice. Standard product parameters are described in PSC-1004 for Plug & Play DC Accelerometers.

DVNAMIC								Natao
DYNAMIC Pango (g)	<b>1</b> 2	<b>+</b> 5	<b>±10</b>	±20	±50	<b>±100</b>	+300	Notes
Range (g) Sensitivity (mV/g) Frequency Response (Hz) Frequency Response (Hz) Phase Response Natural Frequency (Hz) Non-Linearity (%FSO) Transverse Sensitivity (%) Damping Ratio Shock Limit (g)	±2 12 0-100 0-200 0-20 300 ±0.5 <3 0.7 10000	±5 9 0-200 0-300 0-30 400 ±0.5 <3 0.7 10000	±10 6 0-300 0-400 0-40 500 ±0.5 <3 0.7 10000	±20 3 0-400 0-500 0-50 1000 ±0.5 <3 0.7 10000	±50 1.5 0-800 0-1000 0-100 3000 ±0.5 <3 0.6 10000	±100 0.7 0-1300 0-1500 0-200 5000 ±0.5 <3 0.6 10000	±200 0.7 0-1500 0-1800 0-250 6000 ±0.5 <3 0.5 10000	@10Vdc Excitation ±5% <sup>1</sup> ±1dB ±5°
Shock Ellille (g)	10000	10000	10000	10000	10000	10000	10000	
	±25 5 to 10 4 to 10 2.4 to 4.8 >100 10 Isolated from	±25 5 to 10 4 to 10 2.4 to 4.8 >100 10 m Mounting \$	±25 5 to 10 4 to 10 2.4 to 4.8 >100 10 Surface	±25 5 to 10 4 to 10 2.4 to 4.8 >100 10	±25 5 to 10 4 to 10 2.4 to 4.8 >100 10	±25 5 to 10 4 to 10 2.4 to 4.8 >100 10	±25 5 to 10 4 to 10 2.4 to 4.8 >100 10	Differential @100Vdc Maximum
ENVIRONMENTAL Thermal Zero Shift (%FSO/°C) Thermal Sensitivity Shift (%/°C) Operating Temperature (°C) Compensated Temperature (°C) Storage Temperature (°C)	±0.04 ±0.05 -40 to +125 -20 to +85 -40 to +125		±0.04 ±0.05	±0.04 ±0.05	±0.04 ±0.05	±0.04 ±0.05	±0.04 ±0.05	

#### **PHYSICAL**

**Parameters** 

Case Material Anodized Aluminum

Cable PFA Insulated Leads, Braided Shield, Polyurethane Jacket

Weight (grams) 3.5

Mounting 2x #4 or M3 Screws 4.0 lb-in (0.5 N-m) Mounting Torque

**AWG** #28

Wiring color code: +Excitation = Red; -Excitation = Black; +Output = Green; -Output = White;

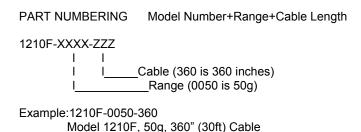
Calibration supplied: CS-FREQ-0100 NIST Traceable Amplitude Calibration from 20Hz to ±5% Frequency Response Limit<sup>1</sup>

Supplied accessories: 2x #4-40 (1/4" length) Socket Head Cap Screw and Washer

Optional accessories: 101 Three Channel DC Signal Conditioner Amplifier

The information in this sheet has been carefully reviewed and is believed to be accurate; however, no responsibility is assumed for inaccuracies. Furthermore, this information does not convey to the purchaser of such devices any license under the patent rights to the manufacturer. Measurement Specialties, Inc. reserves the right to make changes without further notice to any product herein. Measurement Specialties, Inc. makes no warranty, representation or guarantee regarding the suitability of its product for any particular purpose, nor does Measurement Specialties, Inc. assume any liability arising out of the application or use of any product or circuit and specifically disclaims any and all liability, including without limitation consequential or incidental damages. Typical parameters can and do vary in different applications. All operating parameters must be validated for each customer application by customer's technical experts. Measurement Specialties, Inc. does not convey any license under its patent rights nor the rights of others.

## ordering info



Model 1210F Rev 1 07/12/2010 www.meas-spec.com