SUNSTAR传感与控制 http://www.sensor-ic.com/ TEL:0755-83376549 FAX:0755-83376182 E-MAţL Model 7105A Accelerometer



IEPE Accelerometer Wide Bandwidth to >10kHz 10-32 Top Connector Stud Mount, Hermetic

The Model 7105A is a high

performance IEPE accelerometer available in ±50g to ±500g dynamic ranges. The stud mounted accelerometer features a welded hermetic construction with a top mount connector. The model 7105A incorporates stable piezo-ceramic crystals in annular shear mode which provide a flat frequency response up to >10kHz. The standard operating temperature range extends from -55°C to +125°C.

FEATURES

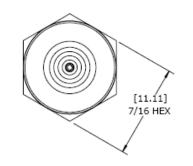
- ±50g to ±500g Dynamic Range
- Wide bandwidth up to >10kHz
- Welded Construction
- Hermetically Sealed
- Annular Shear Mode
- Stable Temperature Response
- **TEDS Option**

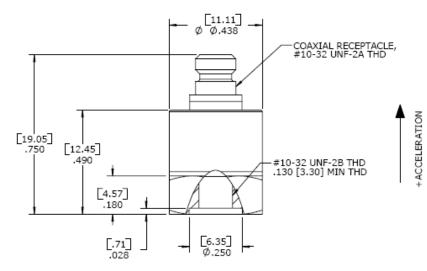
APPLICATIONS

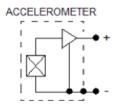
- Vibration & Shock Monitoring
- **Laboratory Testing**
- **Modal Applications**
- **High Frequency Applications**
- General Purpose Usage



dimensions







Model 7105A Rev C www.meas-spec.com 04/05/2010

SUNSTAR传感与控制 http://www.sensor-ic.com/ TEL:0755-83376549 FAX:0755-83376182 E-M/ Model 7105A Accelerometer

performance specifications

All values are typical at +24°C, 100Hz and 4mA excitation unless otherwise stated. Measurement Specialties reserves the right to update and change these specifications without notice. Standard product parameters are described in PSC-1003 for Plug & Play AC Accelerometers.

Parameters			
DYNAMIC			Notes
Range (g)	±50	±500	
Sensitivity (mV/g)	100	10	±10%
Frequency Response (Hz)	1-6000	1-8000	±5%
Frequency Response (Hz)	0.5-10000	0.5-10000	±1dB
Natural Frequency (Hz)	>50000	>50000	
Non-Linearity (%FSO)	±1	±1	
Transverse Sensitivity (%)	<5	<5	
Shock Limit (g)	5000	5000	
ELECTRICAL			
Compliance Voltage (Vdc)	18 to 30	18 to 30	
Excitation Current (mA) ¹	2 to 10	2 to 10	See Note 1
Bias Voltage (Vdc)	8 to 12	8 to 12	Room Temperature
Bias Voltage (Vdc)	6 to 13	6 to 13	-55 to +125°C
Output Impedance (Ω)	<100	<100	
Full Scale Output Voltage (V)	±5	±5	
Residual Noise (g RMS)	0.0004	0.0008	Broadband 1Hz to 10kHz
Discharge Time Constant (sec)	0.8 to 1.2		
Residual Noise (g RMS)	0.0004		Broadband 1Hz to 10kHz

ENVIRONMENTAL

Temperature Response (%) See Typical Temperature Response Curve

Case Grounded

Operating Temperature (°C) -55 to +125 Storage Temperature (°C) -55 to +125

Humidity Hermetically Sealed

PHYSICAL

Grounding

Sensing Element Ceramic (shear mode) Case Material Stainless Steel **Electrical Connector** 10-32 Coaxial Receptacle

Weight (grams)

#10-32 to #10-32 Mounting Stud (included) Mounting

Mounting Torque 18 lb-in (2.0 N-m)

Calibration supplied: CS-FREQ-0100 NIST Traceable Amplitude Calibration from 20Hz to ±1dB Frequency Response Limit

Supplied accessories: AC-D02298 10-32 to 10-32 mounting stud

Cable Assembly, 10-32 to 10-32 (XXX designates length in inches, 10ft standard) Optional accessories: 310-XXX

314-XXX Cable Assembly, 10-32 to BNC (XXX designates length in inches, 10ft standard)

AC-A03470 Adhesive Mounting Adaptor Magnetic Mounting Adaptor AC-A03471

The information in this sheet has been carefully reviewed and is believed to be accurate; however, no responsibility is assumed for inaccuracies. Furthermore, this information does not convey to the purchaser of such devices any license under the patent rights to the manufacturer. Measurement Specialties, Inc. reserves the right to make changes without further notice to any product herein. Measurement Specialties, Inc. makes no warranty, representation or guarantee regarding the suitability of its product for any particular purpose, nor does Measurement Specialties, Inc. assume any liability arising out of the application or use of any product or circuit and specifically disclaims any and all liability, including without limitation consequential or incidental damages. Typical parameters can and do vary in different applications. All operating parameters must be validated for each customer application by customer's technical experts. Measurement Specialties, Inc. does not convey any license under its patent rights nor the rights of others.

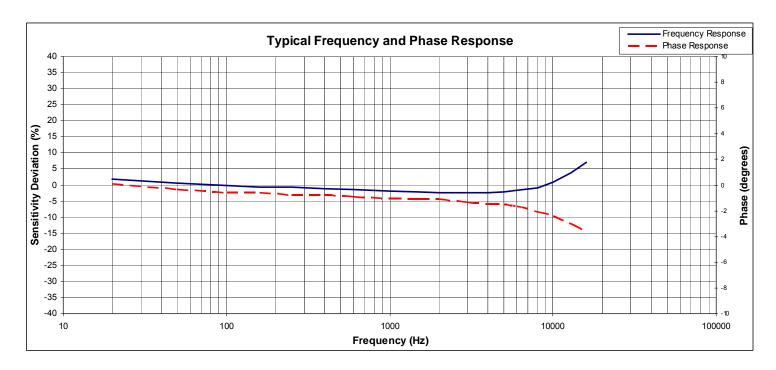
Model 7105A Rev C 04/05/2010

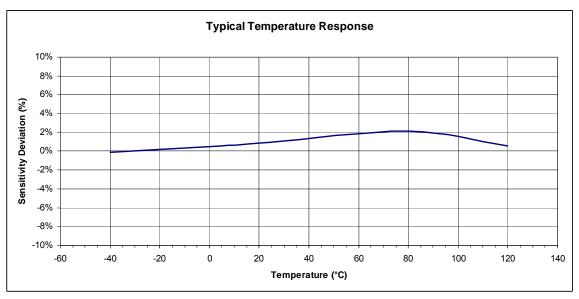
SUNSTAR自动化 http://www.sensor-ic.com/ TEL: 0755-83376489 FAX:0755-83376182 E-MAIL:szss20@163.com 949-716-5377

¹ Maximum 4mA at +125°C

measurement 82 E-MAţLpsgese20g163; qone 5

performance specifications





ordering info

PART NUMBERING Model Number+Range
7105AT-GGGG

I I____ Range (0050 is 50g)
I____ TEDS compliant to IEEE 1451.4 when 'T' option is included

Example: 7105A-0050 Model 7105A, 50g