e₂v

Combustible Gas Detector Elements

VQ10

To be read in conjunction with "Introduction to Pellistor Gas Sensors" and Pellistor Application Notes 1, 2, 3, 4, 6 and 7.

INTRODUCTION

The VQ10 consists of two matched elements which are used for the detection of combustible gases, particularly methane in air mixtures in concentrations from 0.1% upwards. There is no interference from water vapour or carbon dioxide. Using the recommended bridge circuit (see below) and the mounting arrangement shown on page 2, the minimum sensitivity is 15 mV/% methane.

The low power consumption of the VQ10 makes it suitable for use where the power consumption must be minimised, e.g. battery operated systems.

GENERAL DATA

Electrical

The information given below relates to the VQ10 operating in the recommended circuit shown.

Operation (see note 1) continuous
Bridge supply 2.0 \pm 0.1 V
Bridge power consumption (at 2.0 V) 0.48 W max
Minimum sensitivity (see note 2) 15 mV/% methane
Linearity linear up to 3% methane
Response time to register $1^{1}/_{4}\%$ in a $2^{1}/_{2}\%$

concentration (see notes 2 and 3) 2 seconds Maximum methane concentration

Mechanical

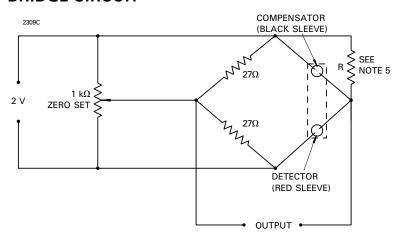
MARKING

Each element is identified by a unique serial number written on the can of both the detector and compensator. The serial number is written in red on the detector and black on the compensator. In addition, the detector carries a red circular label on the base identifying the device type.

NOTES

- 1. Operation may be under either direct flow or diffusion conditions in appropriate mountings (see page 2).
- 2. With open-circuit conditions at the bridge output.
- The response time is a function of the type of mounting used.
- If the VQ10 is exposed to greater than 5% methane concentration, the calibration of the instrument should be checked.
- 5. The elements are supplied as a matched pair with a trimming resistor R of the correct value which is between 68 and 220 Ω . The trimming resistor is to be connected across the compensator element as shown below.
- 6. The elements must be protected from certain organic and silicone vapours by suitable filtering, and caution should be exercised when operating in close proximity to hot, oily machinery.

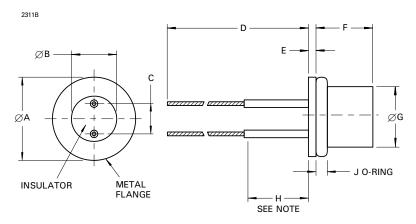
BRIDGE CIRCUIT



e2v technologies (uk) limited, Waterhouse Lane, Chelmsford, Essex CM1 2QU, UK Telephone: +44 (0)1245 493493 Facsimile: +44 (0)1245 492492 e-mail: enquiries@e2v.com Internet: www.e2v.com Holding Company: e2v technologies plc

e2v technologies inc. 4 Westchester Plaza, PO Box 1482, Elmsford, NY10523-1482 USA Telephone: (914) 592-6050 Facsimile: (914) 592-5148 e-mail: enquiries@e2vtechnologies.us

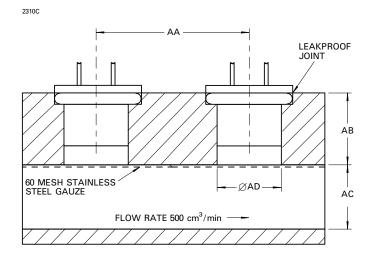
OUTLINE (All dimensions without limits are nominal)



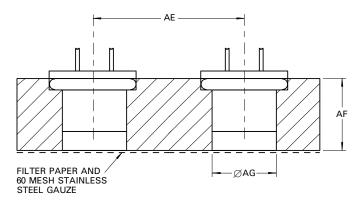
A 11.05 ± 0.25 B 6.10 ± 0.25 C 3.56 ± 0.13 D 63.5 min	
C 3.56 ± 0.13 D 63.5 min	
D 63.5 min	
5 00.0	
E 1.02	
F 7.37 ± 0.51	
G 8.20 max	
H 9.53	
J 1.52	

Note No bends may be made in this length.

RECOMMENDED MOUNTING ARRANGEMENTS



Ref	Millimetres
AA	19.05 max
AB	9.53 ± 0.13
AC	8.33 ± 0.13
AD	8.20 min
ΑE	19.05 max
AF	9.53 ± 0.13
AG	8.20 min



Whilst e2v technologies has taken care to ensure the accuracy of the information contained herein it accepts no responsibility for the consequences of any use thereof and also reserves the right to change the specification of goods without notice. e2v technologies accepts no liability beyond that set out in its standard conditions of sale in respect of infringement of third party patents arising from the use of tubes or other devices in accordance with information contained herein.