Product Description

SSI Technologies Inc., offers the MediaSensor™ Series HS sealed gage pressure sensors targeted at industrial and commercial applications where low pressure, cost, compact size, robust packaging, chemical compatibility and performance are critical.

These MediaSensor[™] P51 Series HS bulk micro-machined, sealed gage pressure sensors are designed to work at low pressure ranges (**1000 psi to 5000 psi**) with superior *accuracy*.

The MediaSensor™ P51 Series HS pressure sensor are cost competitive, compact, have robust packaging with a wide variety of fittings that work in both harsh and benign media. They are ideal for a variety of pressure measurement applications in the automotive, industrial and commercial industries. Four different electrical signal outputs are available for use by computers, digital panel meters, PLCs, chart recorders and other devices that can display, record or change the pressure in a closed loop system.

Product Features

- Pressure Ranges:
 - 1000 psig (6.9 MPa)
 - 1500 psig (10.3 MPa)
 - o 2000 psig (13.8 MPa)
 - o 3000 psig (20.7 MPa)
 - o 5000 psig (34.5 MPa)

Superb Accuracy:

- o ±1.0% overall full scale < 3000 at room temperature
- \circ ±1.5% overall full scale > 3000 at room temperature
- o includes Repeatability, Hysteresis and Linearity
- Maximum Flexibility: Custom ASIC provides signal conditioning for calibration and temperature compensation



MediaSensorTM High Pressure Sensors with integrated signal conditioning (shown with various ports and connectors)

- Compact, Robust Package: All laser-welded stainless steel design for optimal media isolation
- Electrical Connectors: Packard, Deutsch, MD-DIN, M12, Integral Harness
- Electronics:
 - \circ 0.5 4.5 Volt output (with 5V input)
 - 0.5 4.5 Volt output with overvoltage protection (with 5V input)
 - \circ 1 5 Volt Output (with 8 30V input)
 - 4-20 mA (with 8 30V input)
- Standard and Custom Options

Call us at **(888) 477-4320** Or visit our

Web Site: http://ssitechnologies.com

SSI TECHNOLOGIES, INC.

Controls Division 1309 Plainfield Ave. Janesville, WI 53545-0450

Phone: (608)758-1500 Fax: (608) 758-2491

www.ssitechnologies.com







Chemical Compatibilities: Any gas or liquid compatible with 304L & 316L stainless steel.

- Refrigerant
- Motor Oil
- Diesel
- Hydraulic Fluid
- Brake Fluid

- Water
- Waste Water
- Hydrogen
- Nitrogen
- Air

Typical Applications

- Refrigeration
- Fuel Cells
- Pumps
- Hydraulics
- Compressors
- Robotics

- Pneumatics
- Agriculture
- Spraying Systems
- Process Control
- Flow
- Hydrogen Storage

Typical Connections

The following torque limits should be used when mounting the MediaSensor[™] pressure port.

Straight Thread w/O-Ring:	Recommended Torque
High Pressure (> 750 PSI)	300 in lb
All others with out Port types T, U, Y	150 in lb
Parts with Ports T,U, Y	120 in lb

MediaSensor™ Transmitter (4 -20mA) connections:

- Connect the Power Lead (Red) to the + terminal of the supply voltage.
- 2) Connect the Return Lead (White) to the + terminal of the current measuring device
- Connect the terminal of the current measuring device to the – terminal of the supply voltage

MediaSensor™ Transducer (Voltage Output) connections:

- 1) Connect the Power Lead (Red) to the + terminal of the supply voltage.
- Connect the Ground Lead (Black) and the terminal of the supply voltage to – input of your voltage measurement equipment.
- 3) Connect the Vout Lead (White) to the + input of your voltage measurement equipment.

Controls Division 1309 Plainfield Ave. Janesville, WI 53545-0450

Phone: (608)758-1500 Fax: (608) 758-2491

www.ssitechnologies.com



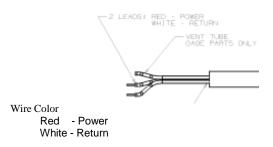




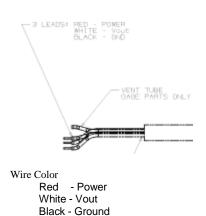
Packaging

MediaSensor™ is readily available in a large selection of standard packaging options. MediaSensor™ offers an integral harness with 6 standard lengths and four standard readily available connectors (Packard, Deutsch, M12 and Mini DIN). In addition, SSI will work with the customer to meet their needs with custom options for large volumes orders. (I.e... special fittings & connectors; special pressure ranges; operating temperature; and increased accuracy).

Integral Harness (Standard lengths of 6", 12", 18", 24", 36" and 72"). The Harness can be constructed of either PVC Jacketed 18 or 24 AWG Wire.



Integral Harness Transmitter (4 to 20 mA)



Integral Harness Transducer (1 to 5 Vdc or 0.5 to 4.5Vdc)

SSI TECHNOLOGIES, INC.

Controls Division 1309 Plainfield Ave. Janesville, WI 53545-0450

Phone: (608)758-1500 Fax: (608) 758-2491

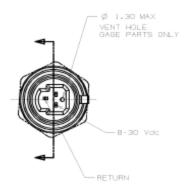
www.ssitechnologies.com





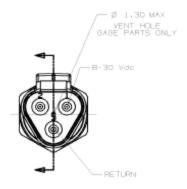


Standard Connector Options



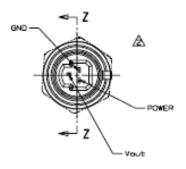
Pin 1 - Power 2 - Not Used 3 - Return

Packard Connector Transmitter (4 to 20 mA)



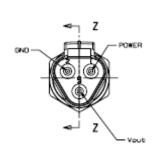
Pin 1 - Power 2 - Not Used 3 - Return

Deutsch Connector Transmitter (4 to 20 mA)



Pin 1 - Power 2 - Ground 3 - Vout

Packard Connector Transducer (1 to 5 Vdc or 0.5 to 4.5Vdc)



Pin 1 - Power 2 - Ground 3 - Vout

Deutsch Connector Transducer (1 to 5 Vdc or 0.5 to 4.5Vdc)

Controls Division 1309 Plainfield Ave. Janesville, WI 53545-0450

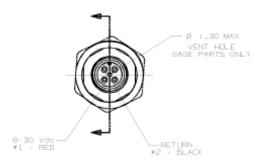
Phone: (608)758-1500 Fax: (608) 758-2491

www.ssitechnologies.com









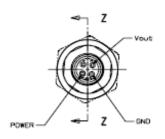


2 - Return

3 - Not Used

4 - Not Used

M12 Connector Transmitter (4 to 20 mA)



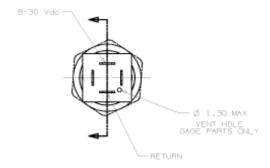
Pin 1 - Power

2 - Ground

3 - Vout

4 - Not Used

M12 Connector Transducer (1 to 5 Vdc or 0.5 to 4.5Vdc)



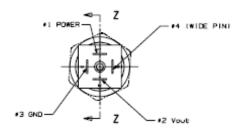
Pin 1 - Power

2 - Return

3 - Not Used

4 - Not Used

DIN 43650 Transmitter Connector



Pin 1 - Power

2 - Vout

3 - Ground

4 - Not Used

DIN 43650 Transducer Connector

Controls Division 1309 Plainfield Ave. Janesville, WI 53545-0450

Phone: (608)758-1500 Fax: (608) 758-2491

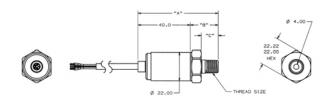
www.ssitechnologies.com





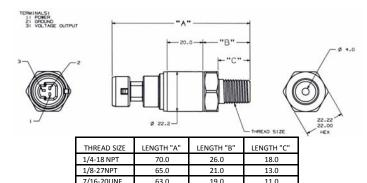


Standard Packaging Options



THREAD SIZE	LENGTH "A"	LENGTH "B"	LENGTH "C"	
1/4-18 NPT	66.6	26.0	18.0	
1/8-27NPT	61.6	21.0	13.0	
7/16-20UNF	59.6	19.0	11.0	
9/19-18 UNF	59.6	19.0	11.0	
3/8-24 UNF	58.1	17.5	9.5	

Integral Harness with 22mm Hex



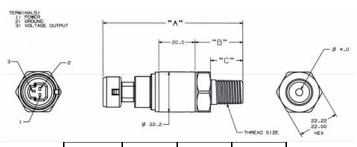
9/19-18 UNF 63.0 19.0 11.0 3/8-24 UNF 61.5 17.5 9.5

Packard Connector with 22mm Hex

5 Vdc Input: 0.5 - 4.5 Vdc Ratiometric Output

Harness Construction: PVC Jacketed 24 AWG Wire

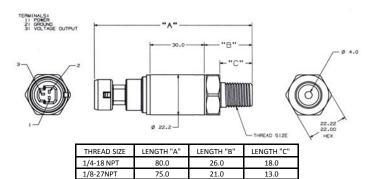
Mating Packard Connector P/N 12065287 and Mating Packard Terminal P/N 12103881



THREAD SIZE	LENGTH "A"	LENGTH "B"	LENGTH "C"
1/4-18 NPT	70.0	26.0	18.0
1/8-27NPT	65.0	21.0	13.0
7/16-20UNF	63.0	19.0	11.0
9/19-18 UNF	63.0	19.0	11.0
3/8-24 UNF	61.5	17.5	9.5

Packard Connector with 22mm Hex

8 - 30 Vdc Input: 1 - 5 Vdc Output



Packard Connector with 22mm Hex

19.0

19.0

11.0

11.0

73.0

7/16-20UNF

9/19-18 UNF

8 - 30 Vdc Input : 4 - 20 mA Output

Mating Packard Connector P/N 12065287 and Mating Packard Terminal P/N 12103881

SSI TECHNOLOGIES, INC.

Controls Division 1309 Plainfield Ave. Janesville, WI 53545-0450

Phone: (608)758-1500 Fax: (608) 758-2491

www.ssitechnologies.com







Typical Performance Specifications (all values at 22°C unless noted otherwise)

Output Type	0.5 to 4.5 Volts	4 – 20 mA	1 – 5 Volts
Accuracy ¹ (1000 PSI TO 5000 PSI)	<± 1.00% FS	<± 1.00% FS	<± 1.00% FS
Thermal Error ² (-40°C to 105°C)	<± 1.00% FS	<± 1.00% FS	<± 1.00% FS
Zero Pressure Offset ³	0.50 V	4.0 mA	1.0 V
Full Scale Output ⁴	4.5 V	20 mA	5.0 V
Operating Temperature	-40 to 105°C	-40 to 105°C	-40 to 105°C
Storage Temperature	-40 to 105°C	-40 to 105°C	-40 to 105°C
Proof Pressure	3 X FS	3 X FS	3 X FS
Burst Pressure Gage Pressure Transducers	10 X FS or 20,000 PSI (whichever is less)	10 X FS or 20,000 PSI (whichever is less)	10 X FS or 20,000 PSI (whichever is less)
Reverse Voltage Protection (+/- 16V over 5 minutes)	N/A	Reverse	Reverse
Overvoltage Protection Option (+/- 16V over 5 minutes)	Available	N/A	N/A

Electrical Specifications

Output Type	0.5 to 4.5 Volts	4 – 20 mA	1 – 5 Volts
Supply Voltage	5 +/- 0.5	8 to 30 Volts	8 to 30 Volts
Supply Current	< 3 mA	Not Applicable	< 5 mA
Output Current	0.45mA Max	Not Applicable	0.45mA Max
	(Sink or Source)	, tety (ppileasie	(Sink or Source)
Response Time	< 1 ms	< 1 ms	< 1ms

Reliability and Environmental Performance

	Test Conditions	Value	Units
Pressure/Temperature Cycles ⁵	0 to 3000 PSI @ 8Hz; and -40°C to 105°C	>6 million	Cycles
Thermal Shock	105°C to -40°C, 0.5 hr soaks at Temp. (2s Transfer)	300	Cycles
Vibration	100 to 2000 Hz, 20g Sinusoidal, 3 Axes	144	Hours
EMC Compatibility ⁶	EN 61000-4-3	10	Volts/meter
Humidity	85°C at 85% R. H.	250	Hours
Weight	Model 51 with M12 x 1.5 6g 304L Stainless Port	≤85	Grams

¹Includes hysteresis, repeatability, & non-linearity (BFSL)

SSI TECHNOLOGIES, INC.

Controls Division 1309 Plainfield Ave. Janesville, WI 53545-0450

Phone: (608)758-1500 Fax: (608) 758-2491

www.ssitechnologies.com







² Additional over temperature

³Transducer output @ 0 PSIA, 0 PSIG, or 0 PSIS (consult factory for other options)

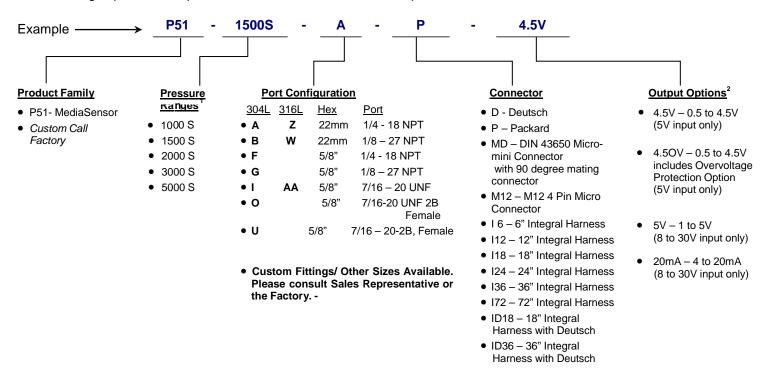
⁴Sealed Transducer output @ Pressure Range + 14.5 PSIA

⁵Pressure cycling performed at rated full scale pressure.

⁶Higher levels of EMC Compatibility are available upon request.

MediaSensor™ Series HS Sealed Gauge Pressure Sensors Ordering System

The following explains SSI's pressure transducer order number sequence.



Notes: 1) S designate

- 1) S designates Sealed Gage Pressure
- 2) Calibration of the transducer is as follows: Sealed Gage Transducers are calibrated to have 0.5 Vdc, 1 Vdc, or 4 mA respectively at 14.5 PSIG
- 3) Sealed Gauge Transducers are not vented to atmosphere, but are calibrated to resemble a gauge transducer output per the above note.

To place an order or to view our other pressure sensors, please see our website http://www.ssitechnologies.com for a listing of our distribution partners and Regional Sales Managers.

For custom orders or specifications not listed, call SSI toll-free at 1-888-477-4320

SSI TECHNOLOGIES, INC.

Controls Division 1309 Plainfield Ave. Janesville, WI 53545-0450

Phone: (608)758-1500 Fax: (608) 758-2491

www.ssitechnologies.com





