# e<sub>2</sub>v

### **Combustible Gas Detector Elements**

**VQ23** 

To be read in conjunction with "Introduction to Pellistor Gas Sensors" and Pellistor Application Notes 1, 2, 3, 4, 6 and 7.

#### INTRODUCTION

The VQ23 is an improved poison-resistant sensor consisting of two matched elements which are used for the detection of combustible gases, particularly methane in air mixtures in concentrations from 0.1% upwards. There is no interference from water vapour or carbon dioxide. Using the recommended bridge circuit below and the mounting arrangement shown on page 3, the minimum sensitivity is 10 mV/% methane.

The VO23 has been designed for use in atmospheres where traces of silicone and other poisoning agents may be present.

#### **GENERAL DATA**

#### **Electrical**

The information given below relates to the VQ23 operating in the recommended circuit shown.

Operation (see note 1)	continuous
Bridge supply	. 2.5 <u>+</u> 0.1 V
Bridge power consumption	. 1.1 W max
Typical average sensor current	. 335 mA
Minimum sensitivity (see note 2) 1	10 mV/% methane
Linearity linear	up to 5% methane
Response time to register $1^{1}/_{4}\%$ in a $2^{1}/_{2}\%$	
concentration (see notes 2 and 3)	2 seconds

riesponse time to register i 1470 in a	_	12 /	J		
concentration (see notes 2 and 3)				2	seconds
Maximum methane concentration					
(see note 4)				5	%

#### Mechanical

Mounting								see page 3
Outline								see page 2

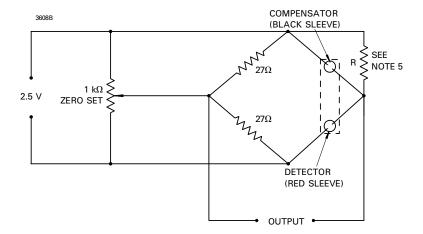
#### **MARKING**

Each element is identified by a unique serial number written on the can of both the detector and compensator. The serial number is written in red on the detector and black on the compensator. In addition, the detector carries a red circular label on the base identifying the device type.

#### **NOTES**

- 1. Operation may be under either direct flow or diffusion conditions in appropriate mountings (see page 3).
- 2. With open-circuit conditions at the bridge output.
- 3. The response time is a function of the type of mounting used.
- If the VQ23 is exposed to greater than 5% methane concentration, the calibration of the instrument should be checked
- 5. The elements are supplied as a matched pair with a trimming resistor R of the correct value which is supplied where necessary. The trimming resistor is to be connected across the compensator element as shown below.
- 6. The resistance to poisoning by silicone compounds is partly dependent upon the type of housing within which the elements are mounted. The results shown on page 2 were obtained using a flow housing shown on page 3.
- 7. The response to certain of the heavy flammable vapours especially aromatic substances with side chains, may be lower than that calculated from the conversion (K) factors listed in the preamble.

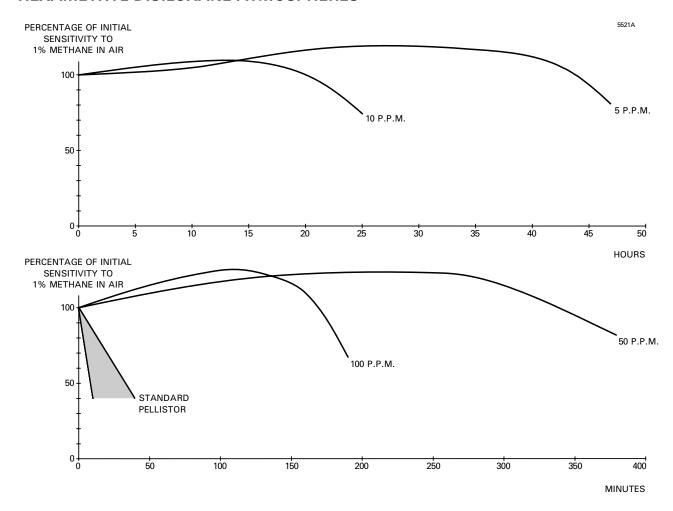
#### **BRIDGE CIRCUIT**



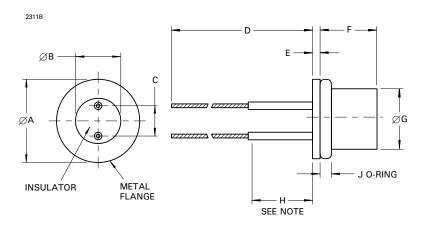
e2v technologies (uk) limited, Waterhouse Lane, Chelmsford, Essex CM1 2QU, UK Telephone: +44 (0)1245 493493 Facsimile: +44 (0)1245 492492 e-mail: enquiries@e2v.com Internet: www.e2v.com Holding Company: e2v technologies plc

e2v technologies inc. 4 Westchester Plaza, PO Box 1482, Elmsford, NY10523-1482 USA Telephone: (914) 592-6050 Facsimile: (914) 592-5148 e-mail: enquiries@e2vtechnologies.us

## TYPICAL RESPONSE OF VQ23 AND STANDARD PELLISTOR WHEN EXPOSED TO HEXAMETHYL DISILOXANE ATMOSPHERES



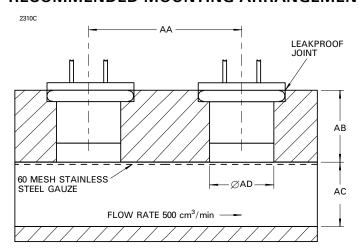
#### **OUTLINE (All dimensions without limits are nominal)**



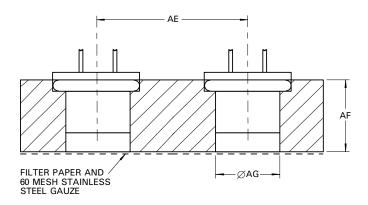
Millimetres
11.05 ± 0.25
$6.10 \pm 0.25$
$3.56 \pm 0.13$
63.50 min
1.02
$7.37 \pm 0.51$
8.20 max
9.53
1.52

Note No bends may be made in this length.

#### RECOMMENDED MOUNTING ARRANGEMENTS



Ref	Millimetres
AA	19.05 max
AB	$9.53 \pm 0.13$
AC	$8.33 \pm 0.13$
AD	8.20 min
ΑE	19.05 max
AF	$9.53 \pm 0.13$
AG	8.20 min



Whilst e2v technologies has taken care to ensure the accuracy of the information contained herein it accepts no responsibility for the consequences of any use thereof and also reserves the right to change the specification of goods without notice. e2v technologies accepts no liability beyond that set out in its standard conditions of sale in respect of infringement of third party patents arising from the use of tubes or other devices in accordance with information contained herein.