e₂V

VQ500 Series Combustible Gas Detector Elements

FEATURES

- Optimised for combustible gases and vapours
- Thermal conductivity versions available
- Certified flameproof component
- Integral pellistors
- Low power
- Standard miniature body size
- Poison resistant silicones and hydrogen sulfide
- Shock resistant
- ATEX certified $\langle \mathcal{E}_{\mathbf{x}} \rangle$ II 2G Ex d IIC Gb ($T_a = -40$ to +55 °C)
- ATEX certified $\langle E_{x} \rangle$ I M2 Ex d I Mb ($T_a = -40$ to +55 °C)
- IECEx certified $\overline{\text{Ex}}$ d IIC Gb ($T_a = -40 \text{ to } +55 ^{\circ}\text{C}$)
- IECEx certified Ex d I Mb (T_a = −40 to +55 °C)
- CSA certified File 107498
- UL recognised File E186043

DESCRIPTION

The VQ500 Series is a complete range of miniature, fully certified, flameproof sensor heads containing a high quality, low power pellistor pair optimised for the detection of combustible gases or % volume gases in thermal conductivity mode. They have an outline identical to modern miniature electrochemical cells and are ideally suited for use in portable instruments.

Within the VQ500 Series there are specific sensors that are able to detect most combustible gases/vapours and ammonia at LEL levels. The thermal conductivity version will detect most % volume gases that have thermal conductivities different from that of air.

GENERAL PARAMETERS

All tests are carried out at ambient temperature, humidity and pressure at a flow rate of 0.5 I/min within manufacturer's test equipment.

Linearity:

combustible sensors							linear up to 3% vol.
							methane/balance air
thermal conductivity						(consult manufacturer
Operation, storage and	ship	pin	g iı	n p	ack	ag	ing (pots):
*****							40 ±0 ↓ EE °C



NOTES

- 1. Response and drift measured with 1% methane in the manufacturer's test equipment.
- 2. The response to flammable vapours, especially heavy aromatic compounds, may be different to the theoretical figures (k factors) listed in Pellistor Application Note 3. These k factors are for guidance only and ideally the sensors should be calibrated to the actual vapour concentration required.

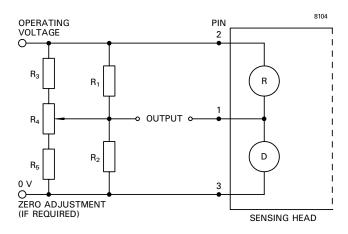
DESIGN CONSIDERATIONS

- a) The polarity of the supply voltage may be reversed without causing damage. The only effect is to reverse the polarity of the output signal.
- b) The sensitivity is measured in the standard manufacturer's test jig with no filter or other material between the gas and the sinter.
- c) The calibration of the sensor should be checked if it has been exposed, whilst operating, to gas concentrations greater than the Lower Explosive Limit. Exceeding this limit may permanently damage the sensor.
- d) It is recommended that the sensors are run in a Wheatstone bridge circuit (see Fig. 1).
- e) It is not recommended to direct the gas flow onto the sinter.
- f) It is recommended that the sensors are operated in constant voltage mode, although it is possible to run the sensors in constant current mode.

For further information or application support, contact e2v technologies.

e2v technologies (uk) limited, Waterhouse Lane, Chelmsford, Essex CM1 2QU, UK Telephone: +44 (0)1245 493493 Facsimile: +44 (0)1245 492492 e-mail: enquiries@e2v.com Internet: www.e2v.com Holding Company: e2v technologies plc

e2v technologies inc. 520 White Plains Road, Suite 450, Tarrytown, NY10591 USA Telephone: (914) 592-6050 Facsimile: (914) 592-5148 e-mail: enquiries@e2vtechnologies.us



 $R_1 = R_2 = 500 - 2000 \Omega,$ $R_3 = R_5 \simeq 10R_1, R_4 \simeq 20R_1$

Fig. 1 Recommended bridge circuit

WARRANTY PERIOD

12 months from date of despatch. Extended warranties are available on request.

CERTIFICATIONS

The VQ500 Series is certified as a flameproof component to EN60079-0:2006 (including amendments A1 and A2) and EN60079-1:2007 by SIRA Certification Services (SCS), England. The certificate number is SIRA 01ATEX1073U. Instructions specific to hazardous area installations are detailed below.

The Canadian Standards Association has issued a component certification for the VQ500 Series for use as part of an intrinsically safe portable combustible gas detector or housed in a remote sensor housing. It has satisfied the requirements of CSA standard C22.2 No. 30-M 1986 and UL standard 1203 as a flame arrestor for Class 1, Groups A, B, C and D.

Underwriters Laboratories Inc. recognise the VQ500 Series as components in intrinsically safe single- or multi-gas detectors for use in Class 1, Division 1, Groups A, B, C and D hazardous locations. It has satisfied the requirements of UL913, fifth edition

INSTRUCTIONS

Instructions specific to hazardous area installations (reference European ATEX Directive 94/9/EC. Annex II, 1.0.6).

The following instructions apply to equipment covered by certificate number SIRA 01ATEX1073U.

- The VQ500 Series Gas Sensing Head is componentapproved only and may not be used as a stand-alone item in a hazardous area without further protection.
- 2. The component is only certified for operation in ambient temperatures between -40 and $+55\,^{\circ}\text{C}$ and should not be used outside this range.
- 3. The VQ500 Series Gas Sensing Head shall be used in conjunction with apparatus providing an intrinsically safe supply having a maximum output power (P_0) not greater than 2.5 W.
- 4. For the purpose of temperature classification of the apparatus in which the VQ500 Series Gas Sensing Head is used, the maximum temperature rise on any external surface does not exceed 64 °C.
- 5. The VQ500 Series Gas Sensing Head has not been assessed as a safety device (EHSR 1.5).
- 6. There are no user-serviceable parts in the component.
- 7. The end-user/installer should be aware that the certification of the VQ500 Series Gas Sensing Head relies on the following materials used in its construction, which are suitable for most common applications:

Enclosure Stainless Steel
Sinter Stainless Steel
Bushing Epoxy resin

In accordance with the Note in EN60079-0:2006 Clause 6.1(a), the end-user/installer shall inform the manufacturer of any adverse conditions that the VQ500 Series Gas Sensing Head may encounter. This is to ensure that the VQ500 Series Gas Sensing Head is not subject to conditions that may cause degradation of these materials.

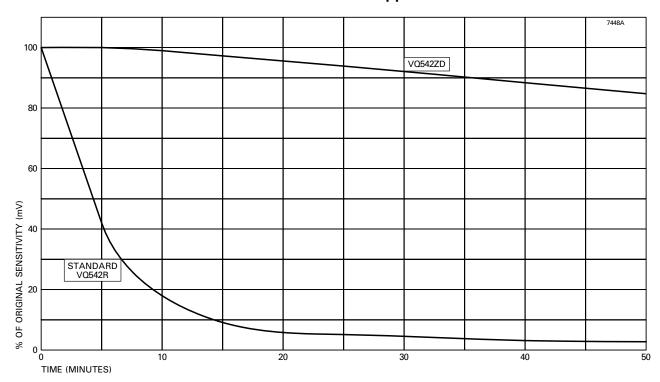
8. The certification markings for the VQ500 Series Gas Sensing Head are:

 $\langle E_{x} \rangle$ II 2G Ex d IIC Gb and $\langle E_{x} \rangle$ IM 2 Ex d I Mb

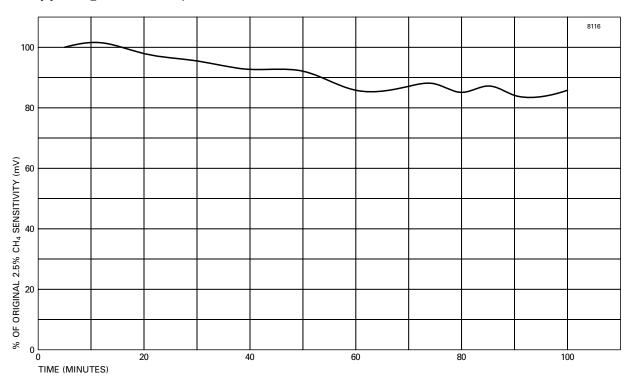
MAJOR PARAMETERS

Sensor Type	Operating DC Voltage (V)	Sensor Current (mA)	Sensitivity (mV/% vol.)	Offset (mV)	Poison Resistance	Outline (page 4)	Description
VQ542R	4.25 ± 0.1	50 to 60	30 to 50 (1% methane)	<u>+</u> 10	Some	А	Low power, general purpose sensor
VQ542RD	4.25 ± 0.1	50 to 60	30 to 50 (1% methane)	<u>+</u> 10	Some	В	Low power, general purpose sensor
VQ542ZD	4.25 ± 0.1	50 to 60	30 minimum (1% methane)	±20	Silicones	В	Low power, silicone poisoning and shock resistant sensor
VQ545ZD	3.0 ± 0.1	67 to 80	20 minimum (1% methane)	<u>+</u> 20	Silicones	В	Low power, silicone poisoning and shock resistant sensor
VQ546M	4.25 ± 0.1	50 to 60	-4.0 minimum (2.5% methane)	± 15	Not required	А	Thermal conductivity sensor, methane negative output
VQ546MR	4.25 ± 0.1	50 to 60	4.0 minimum (2.5% methane)	<u>±</u> 15	Not required	А	Thermal conductivity sensor, methane positive output
VQ547TS	3.0 ± 0.1	40 to 50	21 minimum (1.5% ammonia)	±30	Some	А	Low power, LEL ammonia sensor
VQ548ZD	3.0 ± 0.1	67 to 80	20 minimum (1% methane)	±20	Silicones and H ₂ S	В	Low power, silicone poisoning, H ₂ S and shock resistant sensor
VQ549ZD	4.25 ± 0.1	50 to 60	30 minimum (1% methane)	±20	Silicones and H ₂ S	В	Low power, silicone poisoning, H ₂ S and shock resistant sensor

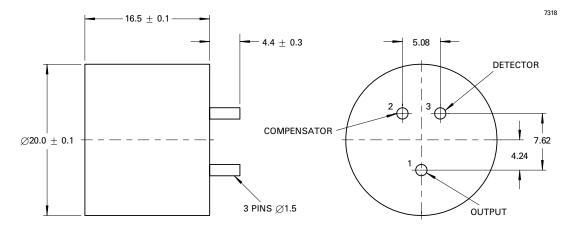
TYPICAL SILICONE POISON RESISTANCE TO 20 ppm HMDS IN 2.5% METHANE



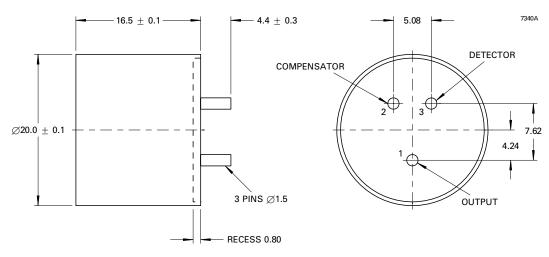
TYPICAL VQ549ZD ACCELERATED H_2S EXPOSURE TEST 100 ppm $H_2S/2.5\%$ CH_4 BAL. AIR



OUTLINE A (All dimensions in millimetres; dimensions without limits are nominal)



OUTLINE B (All dimensions in millimetres; dimensions without limits are nominal)



Whilst e2v technologies has taken care to ensure the accuracy of the information contained herein it accepts no responsibility for the consequences of any use thereof and also reserves the right to change the specification of goods without notice. e2v technologies accepts no liability beyond that set out in its standard conditions of sale in respect of infringement of third party patents arising from the use of tubes or other devices in accordance with information contained herein.