Broadband SiC based UV photodetector with integrated amplifier

### **GENERAL FEATURES**







### Properties of the TOCON\_ABC3

- Broadband SiC based UV photodetector in TO5 housing with diffusor
- o ... 5 V voltage output
- peak wavelength at 290 nm
- max. radiation (saturation limit) at peak is 1,8 μW/cm<sup>2</sup>, minimum radiation (resolution limit) is 180 pW/cm<sup>2</sup>
- Applications: UV radiation detection, occupational safety

#### What is a TOCON?

A TOCON is a 5 Volt powered UV photodetector with integrated amplifier converting UV radiation into a o...5V voltage output. The V<sub>out</sub> pin of the TOCON can be directly connected to a controller, a voltmeter or any other data analyzing device with voltage input. Highly modern electronic components and a hermetically sealed metal housing with UV glass window eliminates noise caused by parasitic resistance paths inside the package or EMI. A TOCON is a perfect solution for each industrial UV sensing application starting from flame detection at pW/cm<sup>2</sup> level up to UV curing lamp control at W/cm<sup>2</sup> level. This thirteen orders of magnitude range is covered by ten different TOCONs that differ by their sensitivity. The TOCONs are produced as UV broadband sensors or with filters for selective measurement.

#### Silicon Carbide (SiC) detector chip inside

Sophisticated electronics make a TOCON a reliable component in harsh environments as well as for extremely low or extremely high UV radiation. But what makes the TOCON a quasi eternally living sensor is the sglux in-house produced SiC detector chip featured by a PTB-reported extreme radiation hardness.

### NOMENCLATURE

TOCON_	ABC, A, B, C, blue or GaP	1 10
	Spectral response	Irradiance limits (V <sub>supply</sub> =5V, $\lambda = \lambda_{peak}$ )
	ABC = broadband	<b>1</b> = $1.8 \text{ pW/cm}^2$ $1.8 \text{ nW/cm}^2$
	$\lambda_{\rm max} = 290  {\rm nm}  \lambda_{\rm S10\%} = 227  {\rm nm}   360  {\rm nm}$	<b>2</b> = 18 pW/cm <sup>2</sup> 180 nW/cm <sup>2</sup>
	<b>A = UVA</b> $λ_{max} = 331 \text{ nm}$ $λ_{510\%} = 309 \text{ nm} \dots 367 \text{ nm}$	<b>3</b> = 180 pW/cm <sup>2</sup> 1,8 μW/cm <sup>2</sup>
	B = UVB	<b>4</b> = 1,8 nW/cm <sup>2</sup> 18 μW/cm <sup>2</sup>
	$\lambda_{max} = 280 \text{ nm}$ $\lambda_{S10\%} = 243 \text{ nm} \dots 303 \text{ nm}$	<b>5</b> = $18 \text{ nW/cm}^2$ $180 \mu\text{W/cm}^2$
	<b>C = UVC</b> $\lambda_{max} = 275 \text{ nm}  \lambda_{S10\%} = 225 \text{ nm} \dots 287 \text{ nm}$	<b>6</b> = 180 nW/cm <sup>2</sup> 1,8 mW/cm <sup>2</sup>
		<b>7</b> = 1,8 µW/cm <sup>2</sup> 18 mW/cm <sup>2</sup>
	<b>Blue</b> λ <sub>max</sub> = 445 nm λ <sub>S10%</sub> = 390 nm 515 nm	<b>8</b> = $18 \mu\text{W/cm}^2$ $180 \text{mW/cm}^2$
	Gap	<b>9</b> = 180 µW/cm <sup>2</sup> 1,8 W/cm <sup>2</sup>
	$λ_{max} = 445 \text{ nm}$ $λ_{S10\%} = 190 \text{ nm} \dots 570 \text{ nm}$	<b>10</b> = 1,8 mW/cm <sup>2</sup> 18 W/cm <sup>2</sup>
	E = UV-Index spectral response according to CIE087	<b>2</b> = 0 UVI 30 UVI

sglux GmbH | Max-Planck-Str. 3 | D–12489 Berlin | Tel. +49 30 5301 5211 | welcome@sglux.de | www.sglux.de

**Rev. 3.0** Due to our strive for continuous improvement, specifications are subject to change within our PCN policy according to JESD46C. SUNSTAR传感与控制 http://www.sensor-ic.com/ TEL:0755-83376549 FAX:0755-83376182 E-MAIL:szss20@163.com

Broadband SiC based UV photodetector with integrated amplifier

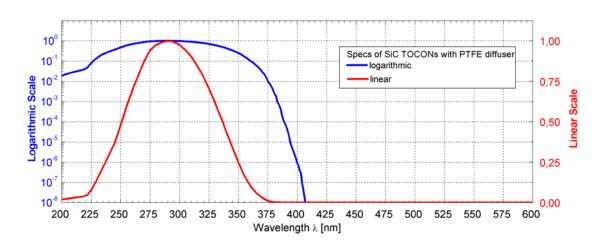
# **sglux** The UV Experts

2/4

## SPECIFICATIONS

Parameter	Symbol	Value	Unit	
Spectral Characteristics				
Typical Responsivity at Peak Wavelength	S <sub>max</sub>	2,8	mV/nW/cm²	
Wavelength of max. Spectral Responsivity	$\lambda_{max}$	290	nm	
Responsivity Range (S=0,1*S <sub>max</sub> )	-	227 360	nm	
Visible Blindness (S <sub>max</sub> /S <sub>&gt;405nm</sub> )	VB	> 10 <sup>10</sup>	-	
General Characteristics (T=25°C, <sub>vsupply</sub> =+5 V)				
Supply Voltage	V <sub>Supply</sub>	2,5 5	V	
Saturation Voltage	V <sub>Sat</sub>	V <sub>Supply</sub> - 5%	V	
Dark Offset Voltage	V <sub>Offset</sub>	700	μV	
Temperature Coefficient at Peak	Tc	< -0,3	%/K	
Current Consumption	I	150	μA	
Bandwidth (-3 dB)	В	15	Hz	
Risetime (10-90%)	t <sub>rise</sub>	0,182	S	
(other risetimes on request)				
Maximum Ratings				
Operating Temperature	T <sub>opt</sub>	-25 +85	°C	
Storage Temperature	$T_{stor}$	-40 +100	°C	
Soldering Temperature (3s)	T <sub>sold</sub>	300	°C	

# NORMALIZED SPECTRAL RESPONSIVITY



sglux GmbH | Max-Planck-Str. 3 | D–12489 Berlin | Tel. +49 30 5301 5211 | welcome@sglux.de | www.sglux.de

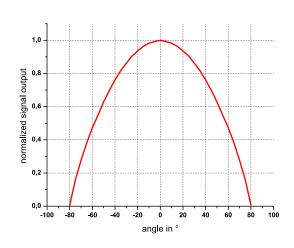
**Rev. 3.0** Due to our strive for continuous improvement, specifications are subject to change within our PCN policy according to JESD46C. SUNSTAR传感与控制 http://www.sensor-ic.com/ TEL:0755-83376549 FAX:0755-83376182 E-MAIL:szss20@163.com

Broadband SiC based UV photodetector with integrated amplifier

# FIELD OF VIEW



**Sglux** The UV Experts

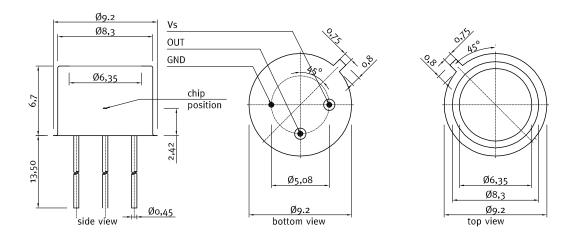


Measurement Setup:

lamp aperture diameter: 10 mm distance lamp aperture to second aperture: 17 mm second aperture diameter: 10 mm distance second aperture to detector: 93 mm

pivot level = top surface of the detector window

### DRAWING



sglux GmbH | Max-Planck-Str. 3 | D–12489 Berlin | Tel. +49 30 5301 5211 | welcome@sglux.de | www.sglux.de

Broadband SiC based UV photodetector with integrated amplifier



4/4

## APPLICATION NOTE FOR TOCONS

The TOCONs need a supply voltage of  $V_{supply}=2,5...,5V_{DC}$  and can be directly connected to a controller or voltmeter. Please note that the theoretic maximum signal output is always a little less (approx. 5%) than the supply voltage. To learn more about perfect use of the TOCONs please refer to the TOCON FAQ list published at www.sglux.com.

### **CAUTION!** Wrong wiring leads to destruction of the device.

For easy setup of the device please ask for a TOCON starter kit.

### Miniature steel housing with M12x1 thread for the TOCON series

- Optional feature for all TOCON detectors
- Robust stainless steel M12x1 thread body, length 32 mm
- Integrated sensor connector (Binder 5-Pin plug) with 2m connector cable
- Easy to mount and to connect



### Miniature PTFE housing with M12x1 thread for the TOCON series

- Optional feature for all TOCON detectors without concentrator lens
- Teflon (PTFE) M12x1 thread body, length 31 mm
- Wide field of view, dirt-repellant, water proof at wet side (IP 68)
- Integrated sensor connector (Binder 5-Pin plug) with 2m connector cable
- Easy to mount and connect, cleanable

The PTFE housing reduces the signal output by approx. 95%. Please consider this while selecting the TOCON's sensitivity range.



### **Plastic probes**

- Optional feature for all TOCON detectors
- UV probes in small plastic housings with a TOCON inside
- Customized housings available
- Easy to mount and to connect
- Integrated sensor connector (Binder 5-Pin plug)
- Cable available



- Water pressure proof TOCON housing
- Optional feature for all TOCON detectors without concentrator lens
- G1/4" thread, 10 bar water pressure proof
- Customized housings available
- Easy to mount and to connect
- Integrated sensor connector (Binder 5-Pin plug)
- Cable available

sglux GmbH | Max-Planck-Str. 3 | D–12489 Berlin | Tel. +49 30 5301 5211 | welcome@sglux.de | www.sglux.de

Rev. 3.0 Due to our strive for continuous improvement, specifications are subject to change within our PCN policy according to JESD46C. SUNSTAR传感与控制 http://www.sensor-ic.com/ TEL:0755-83376549 FAX:0755-83376182 E-MAIL:szss20@163.com